# Original Article

To cite: Uday Kumar Digumarthi, R.Prakash, K Rajasigamani

An Assessment Of The Correlation Of Dietary Habits Of 10 Tribal Populations Of The Paderu Revenue Division Of Visakhapatnam District With Their Malocclusion Status And Orthodontic Treatments

J Contemp Orthod 2020;4(4):

Received on: 13-10-2020

Accepted on: 24-11-2020

Source of Support: Nil Conflict of Interest: None An Assessment Of The Correlation Of Dietary Habits Of 10 Tribal Populations Of The Paderu Revenue Division Of Visakhapatnam District With Their Malocclusion Status And Orthodontic Treatments Needs

<sup>1</sup>Uday Kumar Digumarthi, <sup>2</sup>R.Prakash, <sup>3</sup>K Rajasigamani

#### **ABSTRACT**

The purpose of this study was to evaluate the orthodontic status and perceived orthodontic treatment needs of 2016 tribal adolescents screened in the Paderu Revenue Division of Visakhapatnam District. The sample chosen for this epidemiological survey comprised of a total of 2016 higher secondary schools students aged 13 to 19 years (1157 boys and 859 girls) none of whom had undergone any prior orthodontic treatment. The occlusion of the students was assessed and classified into the categories of ideal occlusion and Angle's Class I, II & III malocclusions. Other parameters noted were overjet, overbite, crowding, spacing and midline diastema. Results revealed that 32% had normal occlusion. Of the 68% with malocclusion 71% had Angle's Class I malocclusions, 27% had Angle's Class II malocclusions & 2% had Angle's Class III malocclusions. Questions were posed during the examination process to assess orthodontic awareness, self -perceived dental esthetics and perceived treatment needs. While 81% were aware of orthodontic treatment only 16% had a perceived need for treatment. The most prevalent malocclusion amongst the tribal adolescents was Angles's Class I malocclusion with bimaxillary proclination. A chi-square test of independence showed that there was no significant association between gender and the prevalence of malocclusion, X2 (2, N = 2016) = 5.5, p=.13.

### INTRODUCTION

Tribal populations are usually considered to be a window to the immediate past when compared to their urbanized counterparts. The tribal populations in India are often referred to as Adivasis. Of the four revenue divisions , Paderu Division of Visakhapatnam District (Fig 1.) has 10 subcategories of Adivasis as listed in Table 1.<sup>2,3</sup> A point of significance to be noted is that individuals belonging to a subcategory only marry within that particular subcategory. In spite of this there were no instances of developmental anomalies or abnormalities in the students screened . The tribals lead a very simple agricultural lifestyle with a diet that is predominantly a coarse diet and display good overall bodily muscuolo-skeletal growth.4 Researchers have shown a correlation between the coarseness of diet and development of the jaws.5-8

Table 1: Tribes of Paderu revenue division,			
Visakhapatnam district, Andhra Pradesh, India			
TRIBES OF PADERU REVENUE DIVISION			
BHAGATHA	KAMMARA		
KONDADORA	GADABA		
KHOND KOTIAS			
KHONDAKAPU	PORJA		
VALMIKI	NOOKADORA		

The purpose of the screening was to assess the prevalence of malocclusion and the perceived need for orthodontic treatment, if any, amongst the tribal population. For this it was deemed necessary to first determine what was the most prevalent malocclusion amongst the tribals as this form and shape would be considered normal influencing the perception of esthetics amongst the population with therefore no perceived need for alteration.9-14 The presence of normal attrition as influenced by

<sup>1,4,5</sup> Professor, <sup>2</sup>Professor & Head, <sup>3</sup>Professor and Dean

<sup>1,2</sup> Anil Neerukonda Institute of Dental Sciences, Visakhapatnam.

<sup>&</sup>lt;sup>3</sup> Rajah Muthiah Dental College & Hospital, Annamalai University, Annamalai Nagar

## Uday Kumar Digumarthi et al

their diet, coupled with normal musculosketelal growth due to the active chewing seemed to positively influence the alignment of all teeth with relatively no incidence of

#### **Exclusion Criteria:**

1. Rampant caries

	Table 2: List of Schools surveyed		
School	Location	Date of Screening	
Government Tribal Welfare Ashrama	THALARSING	14/12/2019	
High School (GTWAHS)			
Government Tribal Welfare Ashrama	SRIKRISHNAPURAM	15/12/2019	
High School (GTWAHS)			
<b>Government AP Residential Girls School</b>	KANDAMAMIDI	16/12/2019	
Government Tribal Welfare Ashrama	KANDAMAMIDI	07/02/2020	
High School (GTWAHS)			
Government Tribal Welfare Ashrama	LOCHALPUTTU	08/02/2020	
High School (GTWAHS)			
Government Tribal Welfare Ashrama	PEDDALABUDU	09/02/2020	
High School (GTWAHS)			

crowding or spacing. There was only an incidence of bimaxillary protusion.

# **MATERIALS & METHODS**

The school going children of standards 8<sup>th</sup> to 12<sup>th</sup> in the average age range of 13 to 19 years were selected from the schools listed in Table 2 after obtaining necessary consent and permissions from the tribal authorities and school authorities and the institutional ethical clearance committee. As the screening was conducted during school hours the screening process was possible utilizing natural daylight and was performed with all due considerations towards hygiene and infection prevention and control protocol.

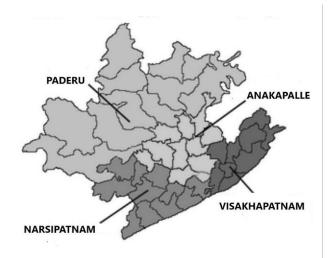
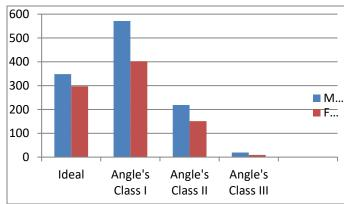


Figure 1: The Revenue Divisions of Visakhapatnam District

## **Inclusion Criteria:**

- 1. Students by default comprising a random sample of tribal individuals in the region
- 2. Students in the age group of 13 to 19 years with no history of prior orthodontic treatment

- 2. Missing teeth
- 3. Mutilated malocclusion
- 4. Craniofacial anomalies



**Fig 2.** Incidence of malocclusion / The Gender Based Incidence of Malocclusion

The findings were tabulated in Microsoft Excel 2010 and subjected to a gender based percentage distribution (Table 3,4, Fig 2) and a Chi Square statistical analysis. The responses to the questions asked were subjected to a simple percentage calculation(Table 5). The overall prevalence was converted to a piechart. (Fig 3)

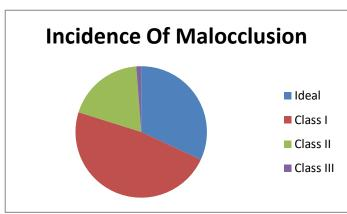


Figure 3: Overall Prevalence of Malocclusion

Table 3: Gender based distribution of malocclusion					
PADERU REVE	PADERU REVENUE DIVISION n=2016				
Gender	MALES (1157)	% Male	FEMALES (859)	% Female	
<b>Ideal occlusion</b> (31.99%) 645	348	53.95%	297	46.04%	
<b>Malocclusion</b> ( <b>68.00%</b> ) 1371	809	59.00%	562	40.99%	
	Distribution of Malocclusion (1371)				
Malocclusion	Male & % Male	% Prevalence Total Male	Female & % Female	% Prevalence Total Female	
Angle's Class I (70.97%) 973	571 (58.68%)	571/809 70.58%	402 (41.31%)	402/562 71.53%	
Class II (26.98% ) 370	219 (59.18%)	219/809 27.07%	151 (40.81%)	151/562 26.86%	
Class III (2.04%) 28	19 (67.85)	19/809 2.34%	9 (32.14%)	9/562 1.60%	

Results. A chi-square test of independence showed that there was no significant association between gender and the prevalence of malocclusion,  $X^2$  (2, N = 2016) = 5.5, p = .13. Questions posed during the examination process to assess orthodontic awareness, self-perceived dental esthetics and perceived treatment need revealed that while 81% were aware of orthodontic treatment only 16% had a perceived need for treatment.

The following conclusions were drawn from the results:

- The tribal adolescents revealed a predominant class I type of malocclusion with no gender bias
- The overall prevalence of malocclusion was 68% with the subgroup percentages as follows: Class I malocclusion as the most prevalent (71%), followed by class II malocclusion (27%), and class III malocclusion (2%).
- The prevalence of excessive overjet and overbite was 15% and 14% respectively
- The prevalence of midline diastema was 8%.
- The prevalence of Bimaxillary Protrusion was 67%
- The prevalence of crowding was 18%

Fig 2. Incidence of malocclusion / The Gender Based Incidence of Malocclusion.

## **DISCUSSION**

The tribal population of Paderu Revenue Division, Visakhapatnam District in the state of Andhra Pradesh displayed very good growth patterns of their jaws. The average individual displayed an athletic built and an overall well-being. Intra oral examination revealed that most individuals had an Angle's Class I type of malocclusion with little need for any form of orthodontic correction. There was

no incidence of crowding or spacing and only a slight prevalence of bimaxillary protusion.

On further interaction and enquiry with the tribals it was revealed that as part of the traditional culture children solely rely upon their mother's milk until weaned naturally and there was almost no use of feeding bottles nor any subsequent development of detrimental habits. The active lifestyle allows for enough mental and physical exertion to ensure that both young and old alike adopt a pattern of waking early in the morning and of retiring early to bed at night to a sound sleep. The absence of detrimental habits coupled with coarse diet allows for adequate normal functioning of the jaws and musculature to facilitate a normal sequence of exfoliation of deciduous dentition and normal sequence of eruption of the permanent dentition along with a sufficient stimulus for growth.<sup>5-8</sup> A diet relatively free of processed food promotes good oral health on one hand but does cause a certain degree of visible attrition on the other.

Most epidemiological studies on tribal populations have focussed on the incidence of malocclusion and the index of treatment needs and the oral health status. 15-22 This study aimed at analysing the incidence of malocclusion and evaluating the orthodontic awareness and self-perceived standards of dental esthetics as correlated with a self-perceived need for orthodontic treatment as an indication that esthetic perception is a learned process deeply influenced by cultural variations and the community.9-14

Table 4: Other Findings					
Condition	Present %		Absent %		
Midline	8	92			
Diastema					
Crowding	18	82			
Excessive	15	85			
Overjet					
Excessive	14	86			
Overbite					
Bimaxillary	67	33			
Protrusion					

Table 5: Responses to questions posed to analyse self- perceived need for orthodontic treatment.				
S.No	Brief Verbal Questions Y/N	Y %	N%	
1.	Are you aware of braces to make teeth regular	81	19	
2.	Do you feel your smile is attractive	83	17	
3.	Would you like to wear clips to make your teeth more regular and attractive	16	84	

## **CONCLUSION**

On the path to progress Man often experiments with options that are different from the ones already existing be it a lifestyle or food habits and even just for convenience. Nature on the other hand tries allowing the survival of certain genetic attributes that are best suited to the changing environment. It is interesting to note that if one were to consider the simple and straightforward lifestyle of the tribes as in contrast to that of a city dweller one must pause to wonder if the multitude of dental problems ranging from decay to malocclusion are a sad consequence of the progress made. As true progress is made by introspection and retrospection it is always possible to retain the best practices and to pass these on to future generations.

### **REFERENCES**

- Jalili VP, Sindhu SS Status of Malocclusion in tribal children of Mandu (Central India). J Indian Orthod Soc 1933:24:41-46.
- 2) Integrated Tribal Development Agency Report on the Activities of ITDA, 1978-79 Paderu, 1979,
- 3) Thurston, Edgar (1909). The Castes and Tribes of Southern India, A B. I. Madras: Government Press.
- Nayak Mudavath, Sreegiri Sunita. (2017). A study on dietary habits and Nutrient intake of tribal women in ITDA Paderu division of Visakhapatnam District, Andhra Pradesh. The Journal of Community Health Management. 4. 100-105. 10.18231/2394-2738.2017.0022.
- 5) Proffit W, Fields H, Larson B, Sarver D. *Contemporary Orthodontics*. Philadelphia: Mosby; 2019:84-106.
- 6) Corruccini, R.S.: Anthropological aspects of orofacial and occlusal variations and anomalies. In: Kelley, M.A. (ed.) Advances in Dental Anthropology, pp. 295–323. Wiley-Liss, New York (1991)

- Singh Navneet, Tripathi Tulika, Rai Priyank, Gupta Prateek. (2017). Nutrition and orthodontics: Interdependence and interrelationship.. Research & Reviews: Journal of Dental Sciences.
- 8) TSOLAKIS, I.A. VERIKOKOS, C Perrea, Despina BITSANIS, E. TSOLAKIS, A.I.. (2019). Effects of diet consistency on mandibular growth. A review. Journal of the Hellenic Veterinary Medical Society. 70. 1603. 10.12681/jhvms.21782.
- 9) Van der Geld P, Oosterveld P, Van Heck G, Kuijpers-Jagtman AM. Smile attractiveness: self-perception and influence on personality. Angle Orthod. 2007; 77: 759–765.
- 10) Delcides Ferreria Paula, Erica ,Tatiane Silva, Ana Cristina Viana ,Campos, Margaret Olivera Nunez and Claudio Rodrigues Leles. Effects of anterior teeth display during smiling on the self-perceived impacts of malocclusion in adolescents. Angle Orthodontist 2011: Vol 81; No.3,540-545.
- 11) Broder HL, Slade G, Caine R, Reisine S. Perceived impact of oral health conditions among minority adolescents. J Public Health Dent. 2000; 60:189–192.
- 12) Enquist M, Arak A. Symmetry, beauty and evolution. Nature 1994;372:169-172.
- 13) Flores-Mir C, Silva E, Barriga M, Lagravère M, Major P. Lay person's perception of smile aesthetics in dental and facial views. Journal Of Orthodontics 2004;31:204-209.
- 14) Mehl C, Harder S, Kern M, Wolfart S. Patients' and dentists' perception of dental appearance. Clinical Oral Investigations 2010;15:193-199.
- 15) H. Kaur. Prevalence of malocclusion among adolescents in South Indian population. J Int Soc Prev Community Dent. 2013 Jul; 3(2):97-102.
- O.P Karbanda. Status of malocclusion in Tribal children of Mandu (Central India). The Journal Of Indian Orthodontic Society. 1993 April; 24:41-46.
- 17) Shrikanth Muralidharan. Assessment of orthodontic treatment need among tribal children of Indore division, central India. Clujul medical 2018; vol. 91, no. 1, 104-111.
- 18) Sindhu SS. Incidence of varities of Malocclusion. J Indian orthod soc 1968:1; 17-20.
- 19) Sheikh SH. Frequency of various types of malocclusion .J Ind Acad of Dent 1960; 1; 51.
- 20) Viragi PS, Dwijendra SK, Kathariya DM, Chopra K, Dadpe VM, Madhukar SH. Dental Health and Treatment Needs Among Children in a Tribal Community. The Journal of Contemporary Dental Practice 2013; 14 (4):747-50.

- 21) Das D, Suresan V, Jnaneswar A, Khurana C, Bhadauria US, Saha D. Oral health status and treatment needs among the Juang tribe-a particularly vulnerable tribal group residing in Northern Odisha, India: A cross-sectional study. Health Soc Care Community. 2019; 00:1-8
- 22) Vijayakumar N, Rohini.C, Reddy C, Sunkari M, Kumar S, Malar. CI. Assessment of Oral Health Status and Treatment Needs among Sugali Tribes in Telangana Region: A Cross-Sectional Study. Int J Oral Health Med Res 2017;3(6):21-26.